
SKN 130



Stud Diode

Rectifier Diode

SKN 130 SKR 130

Features

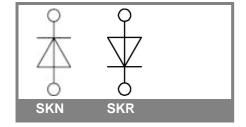
- Reverse voltages up to 1800 V
- Hermetic metal case with glass insulator
- Threaded stud ISO M12 (also 1/2 - 20 UNF, 3/8 - 24 UNF and M12 x 1,5)
- SKN: anode to stud, SKR: cathode to stud

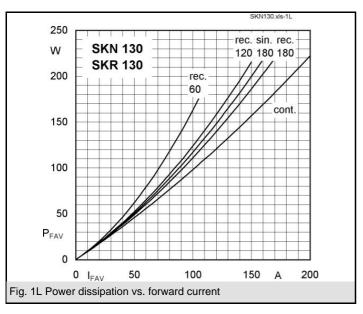
Typical Applications*

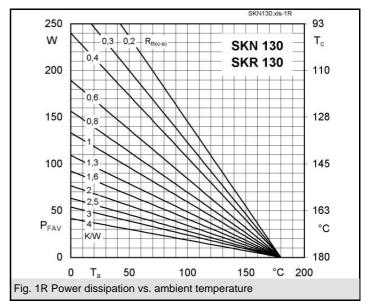
- All-purpose mean power rectifier diodes
- · Cooling via heatsinks
- Non-controllable and half-controllable rectifier
- Free-wheeling diodes
- Recommended snubber network: RC: 0,25 μ F, 50 Ω , (P $_{\rm R}$ = 2 W), R $_{\rm P}$ = 50 k Ω (P $_{\rm R}$ = 20 W)

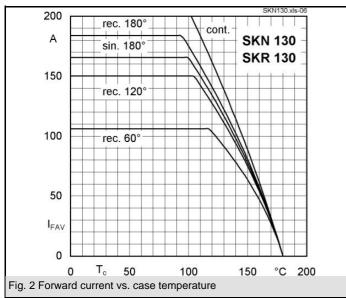
V _{RSM}	V_{RRM}	I _{FRMS} = 260 A (maximum value for continuous operation)		
V	V	I _{FAV} = 130 A (sin. 180; T _c = 125 °C)		
400	400	SKN 130/04	SKR 130/04	
800	800	SKN 130/08	SKR 130/08	
1200	1200	SKN 130/12	SKR 130/12	
1400	1400	SKN 130/14	SKR 130/14	
1600	1600	SKN 130/16	SKR 130/16	
1800	1800	SKN 130/18	SKR 130/18	

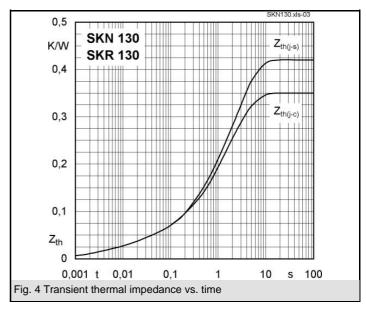
Comple al	On ditions	Values	I In:ta
Symbol	Conditions	Values	Units
I _{FAV}	sin. 180; T _c = 100 °C	165	Α
I _D	K 1,1; T _a = 45 °C; B2 / B6	160 / 225	Α
	K 1,1F; T _a = 35 °C; B2 / B6	290 / 405	Α
I _{FSM}	T _{vi} = 25 °C; 10 ms	2500	Α
	T _{vi} = 180 °C; 10 ms	2000	Α
i²t	T _{vj} = 25 °C; 8,3 10 ms	31000	A²s
	T _{vj} = 180 °C; 8,3 10 ms	20000	A²s
V _F	T _{vi} = 25 °C; I _F = 500 A	max. 1,5	V
$V_{(TO)}$	T _{vi} = 180 °C	max. 0,85	V
r _T	T _{vi} = 180 °C	max. 1,3	$m\Omega$
I_{RD}	$T_{vj} = 180 ^{\circ}\text{C}; V_{RD} = V_{RRM}$	max. 22	mA
Q_{rr}	$T_{vj} = 160 ^{\circ}\text{C}$, $- di_F/dt = 10 \text{A/}\mu\text{s}$	120	μC
R _{th(j-c)}		0,35	K/W
R _{th(c-s)}		0,08	K/W
T _{vj}		- 40 + 180	°C
T _{stg}		- 55 + 180	°C
V _{isol}		-	V~
M _s	to heatsink	10	Nm
a		5 * 9,81	m/s²
m	approx.	100	g
Case		E 14	

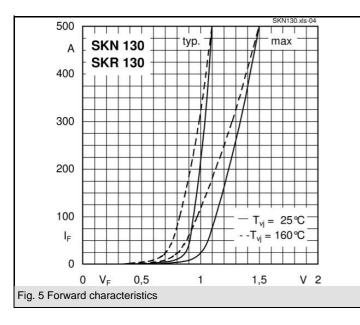


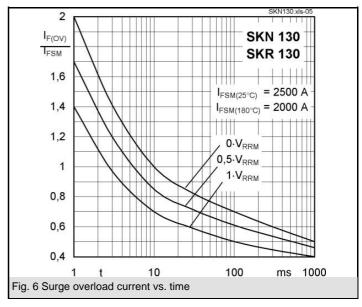


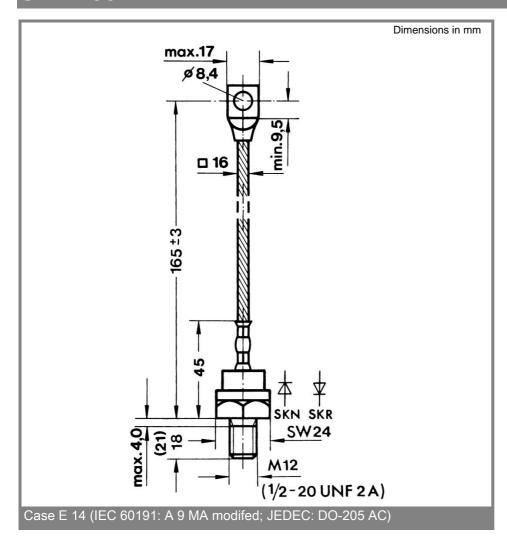












^{*} The specifications of our components may not be considered as an assurance of component characteristics. Components have to be tested for the respective application. Adjustments may be necessary. The use of SEMIKRON products in life support appliances and systems is subject to prior specification and written approval by SEMIKRON. We therefore strongly recommend prior consultation of our personal.

3 17-07-2007 CLG © by SEMIKRON